Big Data based Security Analytics to Protect the Virtualized Infrastructure

¹Dr. K. Butchi Raju, ²Dayakar Suddala ¹Professor, ²M.Tech(CSE) Scholor ¹Department Of Computer Science and Engineering ¹Gokaraju Rangaraju Institute of Engineering and Technology, Bachupally, Hyderabad, INDIA

Abstract- Virtualized infrastructure in cloud computing has turned into an appealing focus for cyber aggressors to dispatch propelled attacks. This paper proposes a novel enormous information based security examination way to deal with recognizing propelled attacks in virtualized infrastructures. System logs and in addition client application logs gathered intermittently from the visitor virtual machines (VMs) are put away in the Hadoop Distributed File System (HDFS). At that point, extraction of assault highlights is performed through diagram based occasion relationship and Map Reduce parser based ID of potential assault ways. Next, assurance of assault nearness is performed through two-advance machine learning, namely: strategic relapse is connected to ascertain assault's restrictive probabilities as for the qualities, and conviction spread is connected to figure the faith in presence of an assault in light of them.

Index Terms- Virtualized infrastructure, virtualization security, malware detection and security analytics.

I. INTRODUCTION

Virtual Environment is taking administrations ("cloud services") and moving them outside an associations firewall on shared systems. Applications and administrations are gotten to by means of the Web, rather than your hard drive. The administrations are conveyed and utilized over the Internet and are paid for by cloud client (your business), regularly on an "as-required, pay-per-utilize" plan of action. The cloud infrastructure is kept up by the cloud supplier, not the individual cloud client. A virtualized infrastructure comprises of virtual machines (VMs) that depend upon the product characterized multi-case assets of the facilitating equipment. The virtual machine screen, likewise called hypervisor, maintains, directs and deals with the product characterized multi-case engineering. The capacity to pool diverse computing assets and in addition empower on-request asset scaling has prompted the far reaching sending of virtualized infrastructures as an imperative provisioning to cloud computing administrations.

Security examination applies investigation on the different logs which are acquired at various indicates inside the system decide assault nearness.

The primary purpose behind doing this undertaking is to maintain a strategic distance from attacks in virtualized infrastructures. Albeit one can't keep away from totally, so we are giving our best in distinguishing the propelled attacks. By and large, a virtualized infrastructure comprises of virtual machines (VMs) that depend upon the product characterized multicase assets of the facilitating equipment. The virtual machine screen, additionally called hypervisor, maintains, controls and deals with the product characterized multicase engineering. The capacity to pool diverse computing assets and in addition empower on-request asset scaling has prompted the far reaching arrangement of virtualized infrastructures as a critical provisioning to cloud computing administrations. This has influenced virtualized infrastructures to end up an appealing focus for cyber assailants to dispatch attacks for unlawful access. Abusing the product vulnerabilities inside the hypervisor source code, modern attacks, for example, VENOM (Virtualized Environment Neglected Operations Manipulation) have been performed which enable an assailant to break out of a visitor VM and access the hidden hypervisor.

Likewise, attacks, for example, Heart drain and Shellshock which abuse the vulnerabilities inside the working system can likewise be utilized against the virtualized infrastructure to acquire login points of interest of the visitor VMs and perform attacks extending from benefit acceleration to Distributed Denial of Service (DDoS).

To dispense with all these we are going for novel enormous information based security examination way to deal with identifying propelled attacks in virtualized infrastructures. To beat these constraints, in this paper we propose a novel huge information based security examination (BDSA) way to deal with ensuring virtualized infrastructures against cutting edge attacks. By making utilization of the system logs and also the client application logs gathered from the visitor VMs which are put away in a Hadoop Distributed File System (HDFS), our BDSA approach first concentrates assault includes through diagram based occasion relationship, a MapReduce parser based distinguishing proof of potential assault ways and afterward determines assault nearness through two-advance machine learning, namley calculated relapse and conviction proliferation.

II. RELATED WORK

"Practical problems of internet threats analyses" K. Cabaj, K. Grochowski, and P. Gawkowski, As the useful multifaceted nature of the malevolent programming expands, their examinations faces new issues. The paper displays these viewpoints with regards to programmed examinations of Internet dangers saw with the Honey Pot innovation. The issues were distinguished in light of the experience picked up from the examinations of adventures and malware utilizing the committed infrastructure sent in the network of the Institute of Computer Science at Warsaw University of Technology. They are talked about on the foundation of the genuine instance of an ongoing worm focusing on Network Attached Storage (NAS) gadgets powerlessness. The paper portrays the approach and information examination supporting systems and additionally the idea of general and custom Honey Pots utilized in the exploration.

"Accurate mobile malware detection and classification in the cloud" X. Wang, Y. Yang, and Y. Zeng, As the dominator of the Smartphone working system advertise, subsequently android has pulled in the consideration of s malware creators and specialist alike. The quantity of kinds of android malware is expanding quickly paying little mind to the significant number of proposed malware examination systems. In this paper, by taking points of interest of low false-positive rate of abuse location and the capacity of oddity discovery to distinguish zero-day malware, we propose a novel mixture identification system in view of another open-source structure Cuckoo Droid, which empowers the utilization of Cuckoo Sandbox's highlights to dissect Android malware through powerful and static investigation. Our proposed system for the most part comprises of two sections: irregularity identification motor performing anomalous applications location through unique investigation; signature discovery motor performing known malware recognition and arrangement with the blend of static and dynamic examination.

"Malware detection in cloud computing infrastructures" M. Watson, A. Marnerides, A. Mauthe, D. Hutchison, Cloud computing is an increasingly well known stage for both industry and purchasers. The cloud shows various exceptional security issues, for example, an abnormal state of dissemination and system homogeneity, which require extraordinary thought. In this paper we present a strength design comprising of an accumulation of self-arranging flexibility directors distributed inside the infrastructure of a cloud. All the more particularly we delineate the relevance of our proposed design under the situation of malware discovery. Here depict multi-layered arrangement at the hypervisor level of the cloud hubs and consider how malware location can be distributed to every hub.

"Intelligent malware detection based on file relation graphs" L. Chen, T. Li, M. Abdulhayoglu, and Y. Ye, The quick advancement of vindictive programming programs has presented extreme threats to Computer and Internet security. Subsequently, it inspires hostile to malware industry to create novel techniques which are fit for securing clients against new dangers. Existing malware indicators for the most part treat the record tests independently utilizing administered learning calculations. Be that as it may, disregarding of relationship among record tests confines the capacity of malware finders. In this paper, we present another malware identification strategy in light of record connection diagram to distinguish recently created malware tests. While developing record connection chart, k-nearest neighbors are picked as adjoining hubs for each document hub. Documents are associated with edges which speak to the comparability between the relating hubs. Name spread calculation, which proliferates mark data from named document tests to unlabeled records, is utilized to take in the likelihood that one obscure document is named vindictive or kindhearted.

"Network based malware detection within virtualized environments" P. K. Chouhan, M. Hagan, G. McWilliams, and S. Sezer, This paper introduces a solitary security benefit running on the hypervisor that could possibly work to give security administration to every single virtual machine running on the system. This paper exhibits a hypervisor facilitated system which performs specific security errands for all basic virtual machines to ensure against any malevolent attacks by latently examining the network movement of VMs. This system has been executed utilizing Xen Server and has been assessed by recognizing a Zeus Server setup and contaminated customers, distributed over various virtual machines. This system is fit for recognizing and distinguishing all contaminated VMs with no false positive or false negative location.

"Abnormal behavior detection technique based on big data" H. Kim, I. Kim, and T.-M. Chung, These days, cyber-focused on attacks, for example, APT are quickly developing as a social and national risk. As a wise cyber-assault, the cyberfocused on assault invades the objective association or undertaking surreptitiously utilizing different techniques and causes impressive harm by making a last assault after long haul and through arrangements. Recognizing these attacks requires gathering and breaking down information from different sources (network, have, security gear) as time goes on. In this way, this paper depicts the system that reacts to the cyber-focused on assault in view of Big Data and a strategy for unusual conduct identification among the cyber-focused on assault discovery procedures given by the proposed system. In particular, the proposed system examines quicker and definitely different logs and observing information that have been disposed of utilizing Big Data storage and handling innovation; it likewise gives coordinated security insight innovation through information connection investigation. Specifically, unusual conduct recognition utilizing Map Reduce is viable in dissecting expansive scale has conducted observing information.

III. PROBLEM DEFINITION

Security examination applies investigation on the different logs which are acquired at various indicates inside the network decide assault nearness. By utilizing the colossal measures of logs produced by different security systems (e.g., intrusion detection systems (IDS), security information and event management (SIEM), and so on.), applying huge information

investigation will have the capacity to distinguish attacks which are not found through mark or lead based detection techniques. While security examination expels the requirement for signature database by utilizing event relationship to distinguish already unfamiliar attacks, this is frequently not done progressively and current usage is naturally non-scalable. **IV. SYSTEM IMPLEMENTATION**

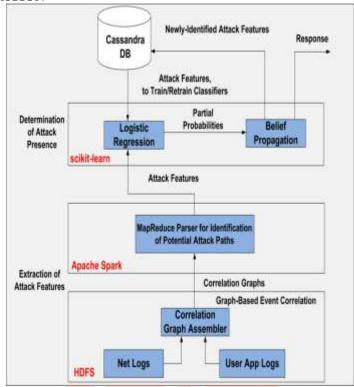


Fig: Conceptual framework of the proposed big data based security analytics (BDSA) approach

Here proposed approach is a major information issue for the accompanying attributes of the network and client application logs gathered from a virtualized infrastructure:

Volume: Depending on the quantity of visitor VMs and the measure of the network, the measure of the network and client application logs to be gathered can run from roughly 500 MB to 1 GB 60 minutes.

Velocity: The network and client application logs are gathered progressively, so as to recognize the nearness of malware and rootkit attacks, in like manner the gathered information containing its conduct should be handled at the earliest opportunity;

Veracity: Due to the "low and moderate" approach that malware and rootkit take sequestered from everything their quality inside the visitor VMs, information investigation needs to depend upon event relationship and progressed examination.

A. Extraction of Attack Features

1. Graph-Based Event Correlation

The IP locations of the visitor VMs are utilized to acquire the memory procedure records on the VMs and in addition the ports to which the procedures are tuning in. TShark is utilized to get the network logs containing the movement streams of the visitor VMs. Particularly it gathers the source and the goal IP addresses alongside their individual port numbers. It likewise embraces the remote execution of the netstat command to get the visitor VMs' memory procedure records. The network logs contain association sections portraying the visitor VMs' inside and in addition outside network associations, to be specific the source and goal IP addresses (i.e., IPsource and IPdestination) and additionally the port numbers (i.e., Portsource and Portdestination) utilized. The client application logs, then again, contain process passages enumerating the applications running inside the visitor VMs and the port numbers on which the applications are tuning in for associations.

2. MapReduce Parser for the identification of potential attack paths

Identifying proof of potential assault ways is done by parsing the relationship diagram with a MapReduce demonstrates. MapReduce is a distributed programming model which comprises of two procedures to be specific Map and Reduce. In the Map procedure, (key, esteem) sets of the frame (ki, vi) are arranged from the relationship chart, where ki indicates the checked movement stream while vi is the tally of event of the activity stream in the diagram. The Map procedure speaks to every way in the diagram as a key (ki) and its event as an esteem (vi).

In the Reduce procedure, the key-esteem sets got amid the Map procedure are bound together. With a similar precedent the Reduce procedure examines the transitional key, esteem sets produced from the Map procedure, and brings together each one of those (key, esteem) sets, conglomerating their event tallies, if their source IPs and in addition source ports are the same paying little mind to alternate components on the way. This produces an arrangement of new variation key-esteem sets (k'i, v'i), where k'i speaks to the brought together way for a particular source IP and port, while v'i is the aggregate event checks inside the diagram.

IJEDR1804050 International Journal of Engineering Development and Research (www.ijedr.org)

B. Determination of Attack Presence

The potential assault ways distinguished of the relationship chart as hailed up by the MapReduce parser can be promptly recovered into the distinctive assault highlights. We allude to the stripping procedure as assault includes Sorter out of assault ways. For the assurance of assault nearness two-advance machine learning is utilized, to be specific calculated relapse and conviction proliferation.

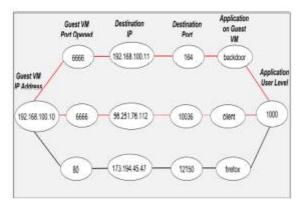


Fig: Potential attack paths in the correlation graph as flagged up by MapReduce parser

Strategic relapse gives a brisk methods for finding out whether a given test information undertakings to one of the two precharacterized classes, and supporting the snappy preparing of a classifier given a preparation set, $(X \sim Y)$, which means a progression of highlights versus classes. This makes it reasonable for ascertaining assault's restrictive probabilities regarding (wrt) singular traits. Besides, at whatever point an assault nearness has been discovered, the strategic relapse classifiers can be immediately retrained progressively utilizing the recently distinguished assault highlights for future assault detection. Conviction proliferation considers the contingent probabilities so as to ascertain the conviction of assault nearness inside the virtualized condition. This takes into account an all encompassing way to deal with assault detection, guaranteeing that the ascertained conviction precisely mirrors the likelihood commitments from the individual qualities.

The assurance of assault nearness comprises of two stages, i.e., Training and retraining of strategic relapse classifiers, Attack arrangement utilizing conviction engendering Conditional probabilities concerning the characteristics are ascertained in view of the highlights saw from the logs utilizing the prepared calculated relapse classifiers. Utilizing any of the got contingent probabilities concerning singular traits alone isn't sufficient to get an entire point of view of the assault likelihood. Along these lines, perceptions of all properties ought to be exploited to find out assault nearness. Conviction spread is utilized to figure the conviction of an assault by thinking about assault's contingent probabilities as for every one of the properties.

1. Training and retraining of logistic regression classifiers

Utilized in parallel classification issues, logistic regression gives a brisk methods for training a classifier which is utilized to decide whether a specific test information activities to one of the two pre-characterized classes.

2. Attack classification using belief propagation

Nearness of attack is dictated by dissecting four properties, in particular approaching network associations (in interface), active network associations (out interface), obscure paired executions (obscure exect) and opened ports (port change). This depends on the perception that the nearness of an attack tends to result in changes in these qualities, as the tainted visitor VM endeavors to set up outside associations with the remote attacker. With each property spoken to by a hub, they shape a Bayesian network.

Utilized in graphical models, for example, Bayesian networks and Markov Random Fields (MRF), belief propagation is utilized figure the likelihood conveyance (i.e., belief) of an objective hub's state using message passing. Given a hub v in a Bayesian network, the belief BEL(v) of its state is computed using the negligible probabilities from its neighboring hubs. Belief propagation considers the neighboring hubs' individual impact in ascertaining the belief of v's state, and is in this way utilized in our BDSA approach for deciding attack nearness.

While the prepared port and application logistic regression classifiers furnish the contingent probabilities concerning singular properties, every one of them all alone can't give an entire picture of attacks inside the virtualized condition. Thusly, belief propagation is connected to ascertain the belief within the sight of attack given these contingent probabilities.

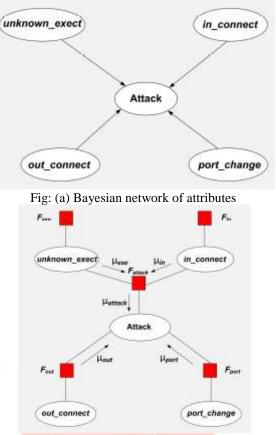


Fig: (b) Bayesian network with factor graphs

V. ALGORITHMS

Algorithm1: Belief Propagation for BDSA

Initialize: Create the Bayesian network of attack features using factor graphs,

- 2: Set the factor graphs Fexe, Fin, Fout, and Fport with the placeholder CPTs.
- 3: while True do
- 4: Update the factor graphs Fexe, Fin, Fout, and Fport with the respective conditional probabilities PAttack and PBenign.
- 5:Input: Pport change, Punknown exect, Pin connect, and Pout connect
- 6: For unknown exect and in connect, calculate Fattack.
- 7: Calculate BELAttack using Eq. 15.
- 8: if BELAttack < lower belief then
- 9: Alarm "attack presence".
- 10: Update the tables in Cassandra DB with newly identified attack features.

Algorithm2: Security Pnalytics in BDSA

- 1: Initialize: Obtain benign and malicious parameters of the attack features from Cassandra DB.
- 2: Train classifiers for monitored features using Logistic Regression.
- 3: while True do
- 4: Collect network and user application logs from guest VMs.
- 5: Filter network log entries using the guest VMs' IP addresses.
- 6: Form correlated log.
- 7: Use correlated log to form a correlation graph G.
- 8: Input G into MapReduce parser to identify potential attack paths fattack pathsg, which is a sub-set of all graph paths as shown in Figure 3.
- 9: for each attack path in fattack pathsg do
- 10: i 0.
- 11: for each monitored feature tfeature in attack path
- do
- 12: Calculate Pport change, Punknown exect, Pin connect,

and Pout connect

- 13: Pass Pport change, Punknown exect, Pin connect, and
- Pout connect into Step. 4 of Algorithm 1.

The execution of the proposed BDSA approach starts by stacking all outstanding pernicious and also kindhearted port numbers from the distributed Cassandra database. Both of these port kinds are then used to prepare a classifier using logistic regression. This permits the proposed way to deal with decide on-the-fly the likelihood of an obscure port being malignant, before passing it to the belief propagation structure for conclusive collection.

A prepared logistic classifier is utilized to decide whether any of the qualities are pernicious or favorable, before passing their individual probabilities to the belief propagation process for definite likelihood accumulation. Belief propagation process takes attack's restrictive probabilities concerning singular credits to compute the belief of attack nearness, considering each contingent likelihood esteems to guarantee that the esteem acquired isn't affected just by any restrictive likelihood alone. **VI. CONCLUSION**

This paper proposes a novel huge information based security investigation way to deal with distinguishing propelled attacks in virtualized infrastructures. Network logs and also client application logs gathered intermittently from the visitor virtual machines (VMs) are put away in the Hadoop Distributed File System (HDFS. Our BDSA approach establishes a three stage system for identifying propelled attacks continuously. To begin with, the visitor VM's network logs and in addition client application logs are occasionally gathered from the visitor VMs and put away in the HDFS. At that point, attack highlights are removed through connection diagram and Map Reduce parser. At last, two-advance machine learning is used to find out attack nearness. Our BDSA approach has exploited the distributed handling of HDFS and ongoing capacity of Map Reduce display in Spark to address the velocity and volume challenges in security investigation.

REFERENCES

[1] D. Fisher, "venom' flaw in virtualization software could lead to vm escapes, data theft," https://threatpost.com/venomflaw-in-virtualization-software-could-lead-to-vm-escapes-datatheft/112772/, 2015, accessed: 2015-05-20.

[2] Z. Durumeric, J. Kasten, D. Adrian, J. A. Halderman, M. Bailey, F. Li, N.Weaver, J. Amann, J. Beekman, M. Payer et al., "The matter of heartbleed," in Proceedings of the 2014 Conference on Internet Measurement Conference. Vancouver, BC, Canada: ACM, 2014, pp. 475–488.

[3] K. Cabaj, K. Grochowski, and P. Gawkowski, "Practical problems of internet threats analyses," in Theory and Engineering of Complex Systems and Dependability. Springer, 2015, pp. 87–96.

[4] J. Oberheide, E. Cooke, and F. Jahanian, "Clouday: N-version antivirus in the network cloud." in USENIX Security Symposium, San Jose, California, USA, 2008, pp. 91–106.

[5] X. Wang, Y. Yang, and Y. Zeng, "Accurate mobile malware detection and classification in the cloud," SpringerPlus, vol. 4, no. 1, pp. 1–23, 2015.

[6] P. K. Chouhan, M. Hagan, G. McWilliams, and S. Sezer, "Network based malware detection within virtualised environments," in Euro-Par 2014: Parallel Processing Workshops. Porto, Portugal: Springer, 2014, pp. 335–346.

[7] M. Watson, A. Marnerides, A. Mauthe, D. Hutchison et al., "Malware detection in cloud computing infrastructures," IEEE Transactions on Dependable and Secure Computing, pp. 192–205, 2015.

[8] A. Fattori, A. Lanzi, D. Balzarotti, and E. Kirda, "Hypervisorbased malware protection with accessminer," Computers & Security, vol. 52, pp. 33–50, 2015.

[9] T. Mahmood and U. Afzal, "Security analytics: big data analytics for cybersecurity: a review of trends, techniques and tools," in Information assurance (ncia), 2013 2nd national conference on. Rawalpindi, Pakistan: IEEE, 2013, pp. 129–134.

[10] C.-T. Lu, A. P. Boedihardjo, and P. Manalwar, "Exploiting efficient data mining techniques to enhance intrusion detection systems," in Information Reuse and Integration, Conf, 2005. IRI-2005 IEEE International Conference on. Las Vegas, Nevada, USA: IEEE, 2005, pp. 512–517.

[11] I. Kiss, B. Genge, P. Haller, and G. Sebestyen, "Data clusteringbased anomaly detection in industrial control systems," in Intelligent Computer Communication and Processing (ICCP), 2014 IEEE International Conference on. Cluj-Napoca, Romania: IEEE, 2014, pp. 275–281.

[12] P. Giura and W. Wang, "Using large scale distributed computing to unveil advanced persistent threats," Science J, vol. 1, no. 3, pp. 93–105, 2012.

[13] H. Kim, I. Kim, and T.-M. Chung, "Abnormal behavior detection technique based on big data," in Frontier and Innovation in Future Computing and Communications. Springer, 2014, pp. 553–563.

[14] J. Francois, S. Wang, W. Bronzi, R. State, and T. Engel, "Botcloud: detecting botnets using mapreduce," in Information Forensics and Security (WIFS), 2011 IEEE International Workshop on. Foz do Iguacu, Brazil: IEEE, 2011, pp. 1–6.

[15] L. Aniello, A. Bondavalli, A. Ceccarelli, C. Ciccotelli, M. Cinque, F. Frattini, A. Guzzo, A. Pecchia, A. Pugliese, L. Querzoni et al., "Big data in critical infrastructures security monitoring: Challenges and opportunities," arXiv preprint arXiv:1405.0325, 2014.

[16] L. Chen, T. Li, M. Abdulhayoglu, and Y. Ye, "Intelligent malware detection based on file relation graphs," in Semantic Computing (ICSC), 2015 IEEE International Conference on. Anaheim, California, USA: IEEE, 2015, pp. 85–92.

[17] D. Kirat, G. Vigna, and C. Kruegel, "Barecloud: bare-metal analysis-based evasive malware detection," in 23rd USENIX Security Symposium (USENIX Security 14), San Diego, California, USA, 2014, pp. 287–301.

[18] L. Invernizzi, S. Miskovic, R. Torres, S. Saha, S. Lee, M. Mellia, C. Kruegel, and G. Vigna, "Nazca: Detecting malware distribution in large-scale networks," in Proceedings of the Network and Distributed System Security Symposium (NDSS), San Diego, California, USA, 2014, pp. 23–26.

[19] J. Dean and S. Ghemawat, "Mapreduce: simplified data processing on large clusters," Communications of the ACM, vol. 51, no. 1, pp. 107–113, 2008.

[20] J. Friedman, T. Hastie, and R. Tibshirani, "Regularization paths for generalized linear models via coordinate descent," Journal of statistical software, vol. 33, no. 1, p. 1, 2010.

